Cut-Off Relay 2-gang DRA with auxiliary input

Order No.: 0861 00

Installation

The cut-off relay 0861 00 is designed for installation on 35 mm top-hat rails and in switch cabinets. After installation, all cable connections must be made in accordance with the terminal diagram.

Important: During connection, the relevant VDE requirements, especially DIN VDE 0100/0700,

the applicable regulations of the local power supply company and the accident

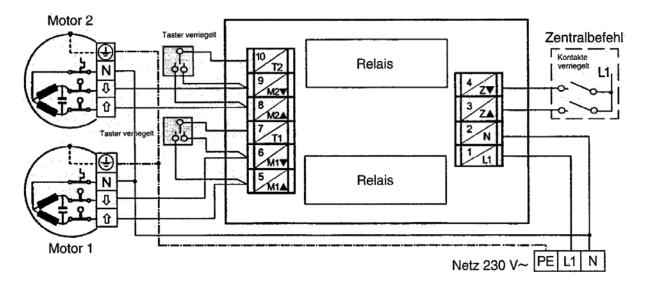
prevention regulations are to be observed.

Operation

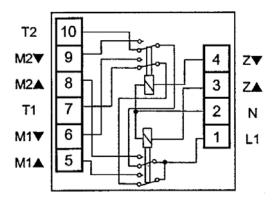
The cut-off relay 0861 00 is used for the simultaneous control of two drives.

Note: Individual operation is only possible with mechanically and electrically locked push buttons. All devices with 230 V output and 2-minute pulse would be suitable as a controller. As long as a central command is active, no individual operation is possible.

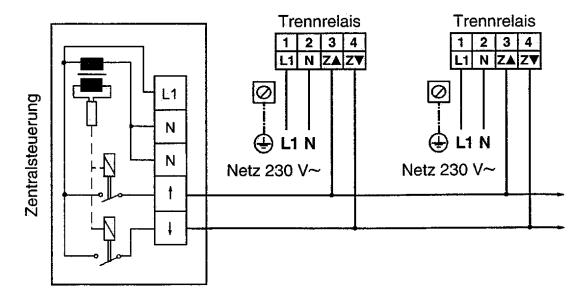
Terminal diagram



Internal circuit diagram



Parallel connection of cut-off relays



Technical data

Mains: 230 VAC/50 Hz Controller: 230 VAC/50 Hz

Contact rating: 4 A, 230 VAC, cos. $\phi \ge 0.8$



Cut-Off Relay, 2-gang DRA with aux. input Operating Instructions

GIRA

Warranty

We provide a warranty in accordance with the statutory requirements.

Please send the device postage paid with an error description to our central customer service centre.

Gira
Giersiepen GmbH & Co. KG
Service Center
Dahlienstraße 12
D-42477 Radevormwald

Gira Giersiepen GmbH & Co. KG Postfach 1220 D-42461 Radevormwald

Tel: +49 (0) 2195 / 602 - 0 Fax: +49 (0) 2195 / 602 - 339 Internet: www.gira.com